




#### **Sine Wave Output Filter Graph**

Our SW Series output filters are designed to extend the life of motors, bearings, and cable by reducing voltage spikes with superior peak voltage protection for long lead motor applications.



#### Models

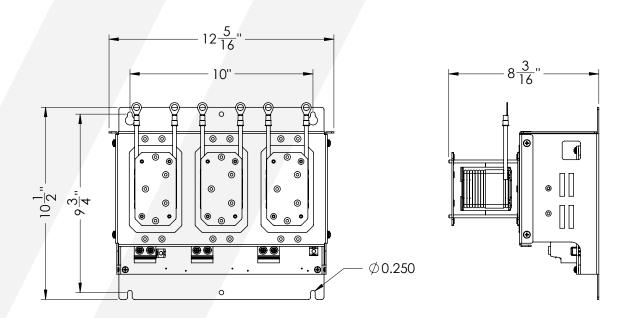
Model / Part Number	SW009	SW013	SW018	SW031	SW045	SW060	SW077	SW090	SW107	SW128	SW160	SW200	SW250	SW362	SW480
Current (Amps)	9 A	13 A	18 A	31 A	45 A	60 A	77 A	90 A	107 A	128 A	160 A	200 A	250 A	362 A	480 A

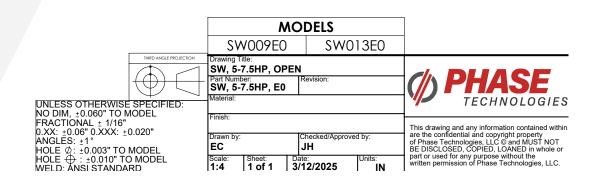
#### **Technical Specifications**

Efficiency	Continuous Service Factor	Overload Rating	Voltage Range	Voltage Options	Current Range	Rated Temperature	Altitude	Input Frequency	Inductance Curve	Enclosure Types
≥ 99%	.1.0	200% of RMS for 1 min	208 V - 480 V	230 V   480 V	9 – 480 A	-40°C - 40°C (-40°F - 104°F)	(Derate by 5°C every 2,000 ft over 5,500 ft of elevation) 50/60 Hz	50/60 Hz	100% at 100% Current 90% at 150% Current 75% at 200% Current	Open NEMA 1 (Indoor) NEMA 3R (Outdoor)



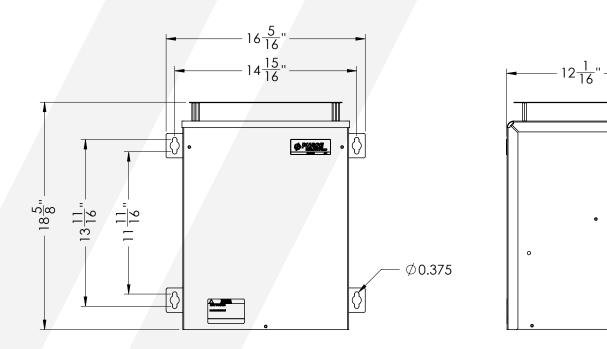
#### EE-Core SW 5 - 7.5 HP Open

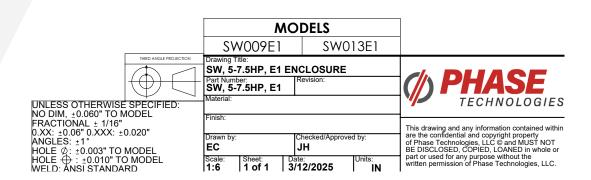






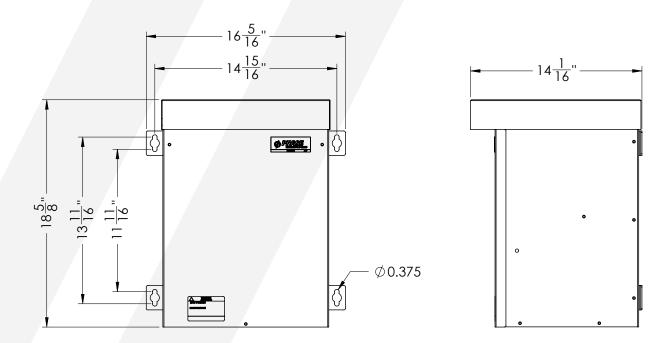
#### **EE-Core SW 5 - 7.5 HP E1**

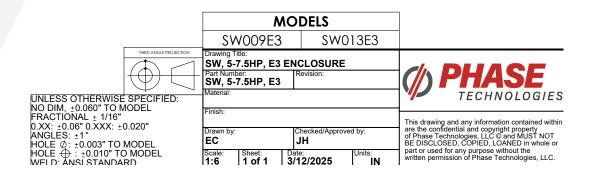






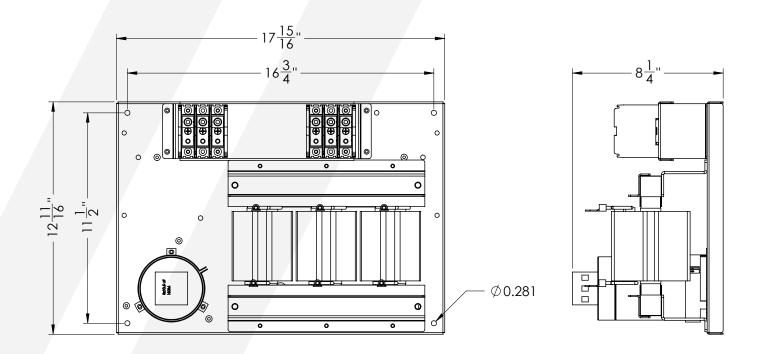
#### **EE-Core SW 5 - 7.5 HP E3**

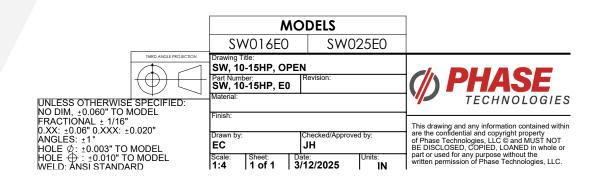






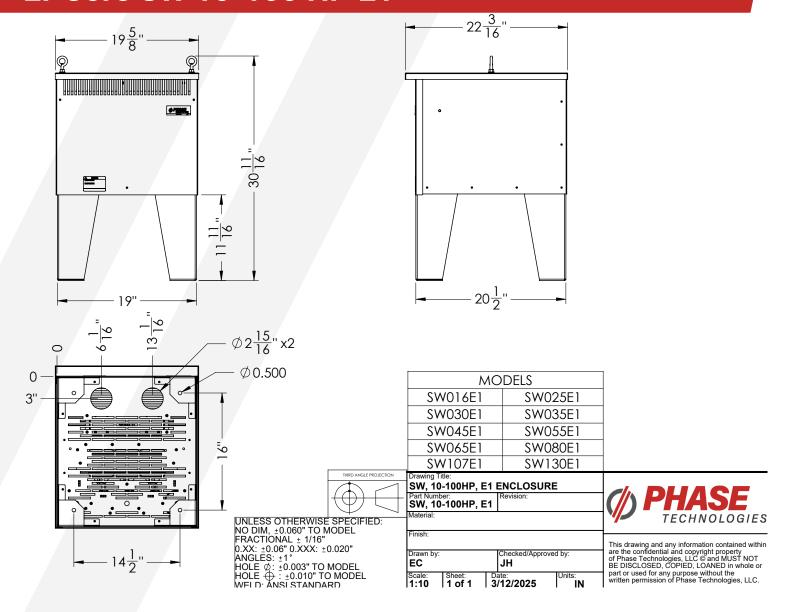
## El-Core SW 10-15 HP Open





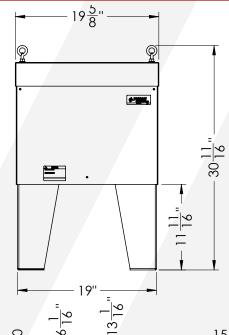


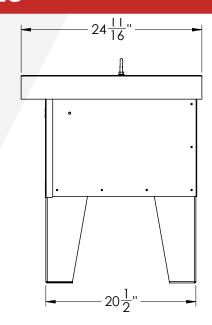
#### EI-Core SW 10-100 HP E1

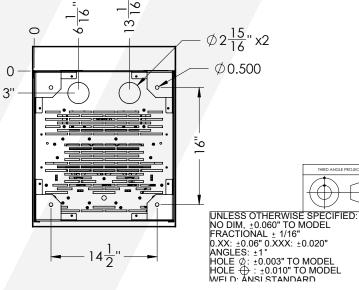




## EI-Core SW 10-100 HP E3







	MO	DELS				
	SW016E3	SW025E3				
	SW030E3	SW035E3				
	SW045E3	SW055E3				
	SW065E3	SW080E3				
_,	SW107E3	SW130E3				

Drawing Title:
SW, 10-100HP, E3 ENCLOSURE SW, 10-100HP, E3

Finish:

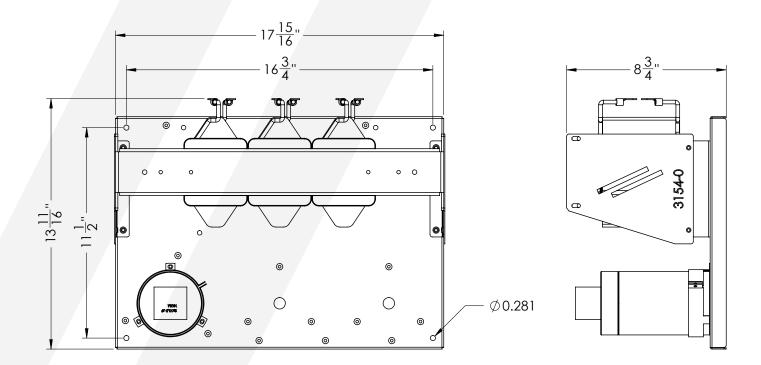
Drawn by JH 1 of 1 3/12/2025

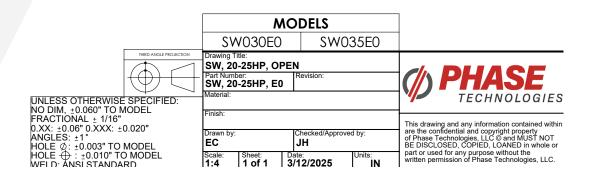


This drawing and any information contained within are the confidential and copyright property of Phase Technologies, LLC @ and MUST NOT BE DISCLOSED, COPIED, LOANED in whole or part or used for any purpose without the written permission of Phase Technologies, LLC.



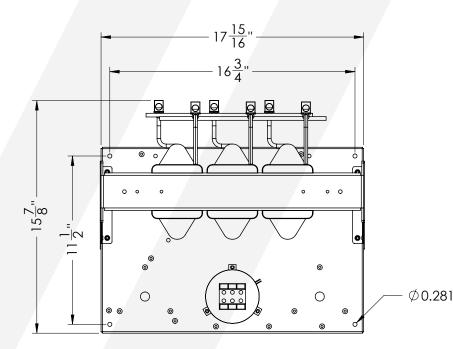
#### EI-Core SW 20-25 HP Open

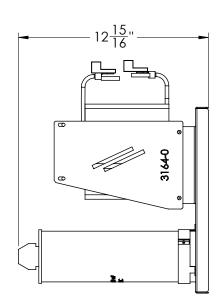


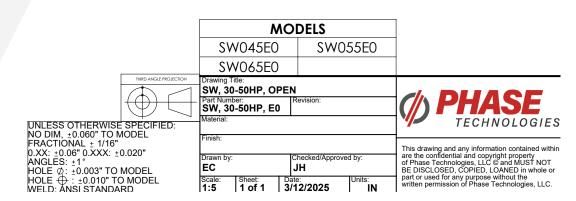




## El-Core SW 30-50 HP Open

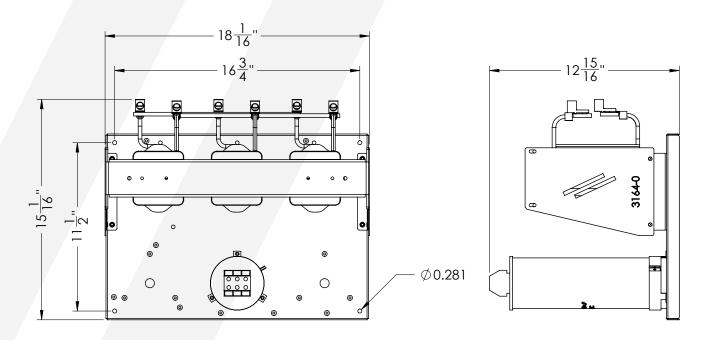


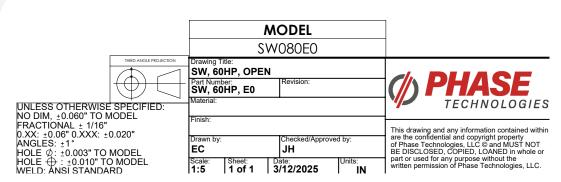






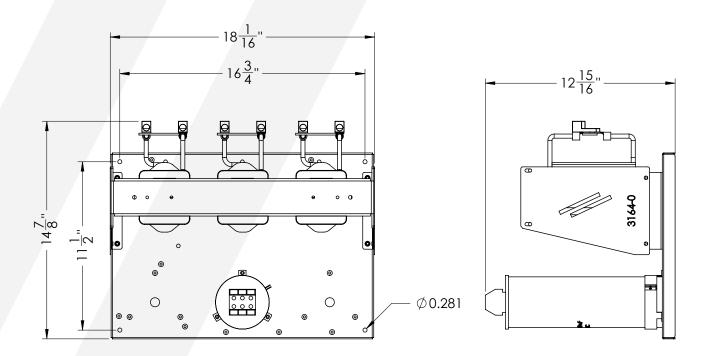
## El-Core SW 60 HP Open

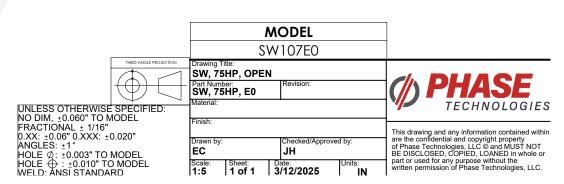






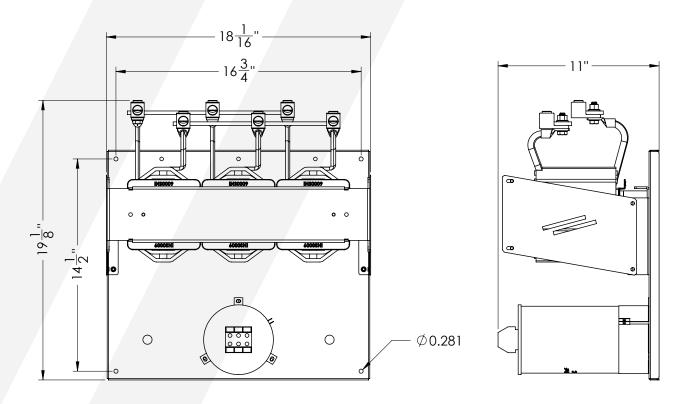
## El-Core SW 75 HP Open

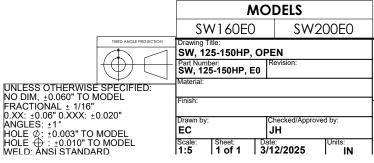






## El-Core SW 125-150 HP Open





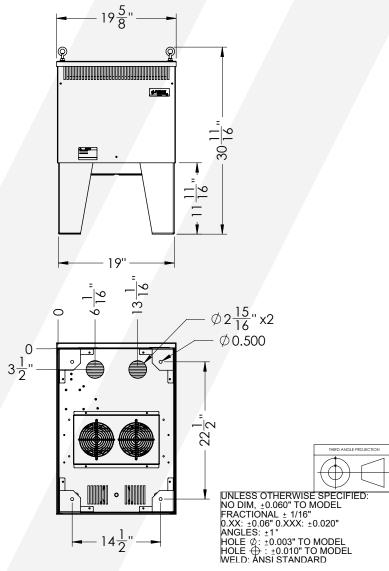


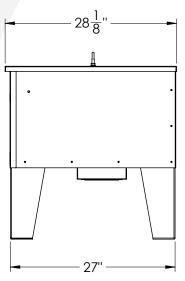
This drawing and any information contained within are the confidential and copyright property of Phase Technologies, LLC @ and MUST NOT BE DISCLOSED, COPIED, LOANED in whole or part or used for any purpose without the written permission of Phase Technologies, LLC.

3/12/2025



# EI-Core SW 125-200 HP E1





	MODELS						
	SW160E1	SW200E1					
	SW250E1						
	Drawing Title: SW, 125-200HP, E1 B	NCLOSURE					
-	SW, 125-200HP, E1	evision:					
	Material:						

EC JH

3/12/2025

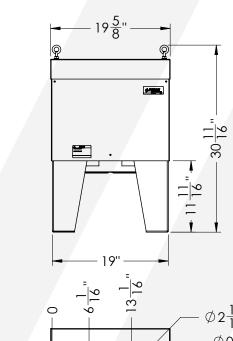
	TECHNOLOGIES
This drawir	g and any information contained within

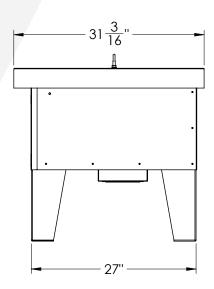
/ DUACE

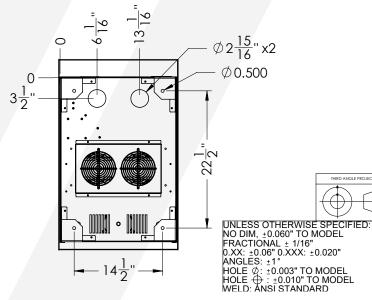
are the confidential and copyright property of Phase Technologies, LLC © and MUST NOT BE DISCLOSED, COPIED, LOANED in whole or part or used for any purpose without the written permission of Phase Technologies, LLC.



#### El-Core SW 125-200 HP E3







	MODELS						
	SW160E3	SW200E3					
	SW250E3						
- 1	D . T.II						

Drawing Title: SW, 125-200HP, E3 ENCLOSURE Part Number: SW, 125-200HP, E3

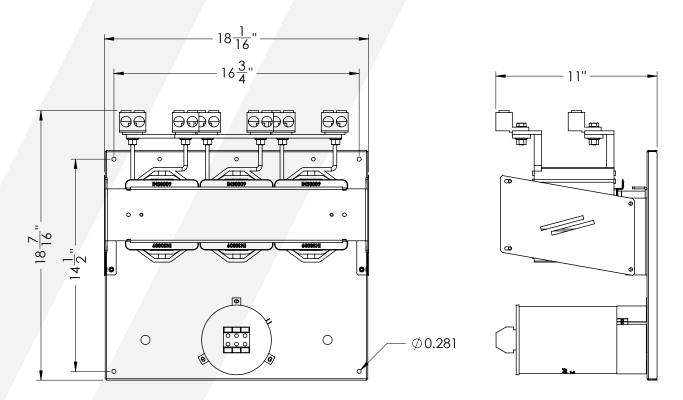
EC JH 3/12/2025

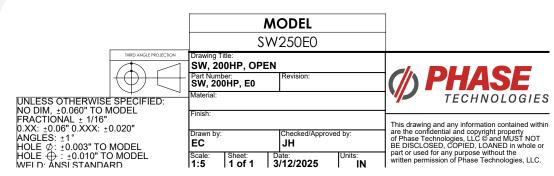


This drawing and any information contained within are the confidential and copyright property of Phase Technologies, LLC @ and MUST NOT BE DISCLOSED, COPIED, LOANED in whole or part or used for any purpose without the written permission of Phase Technologies, LLC.



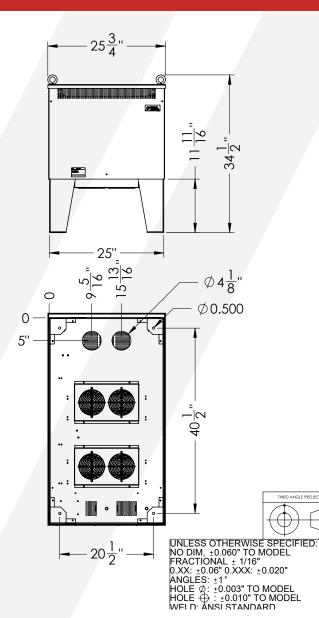
## El-Core SW 200 HP Open

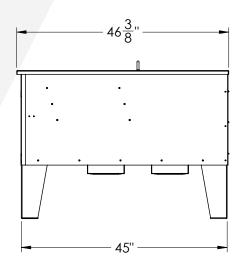






## EI-Core SW 300-400 HP E1





**MODELS** SW480E1 SW365E1 SW, 300-400HP, E1 ENCLOSURE SW, 300-400HP, E1 Checked/Approved by: Drawn by

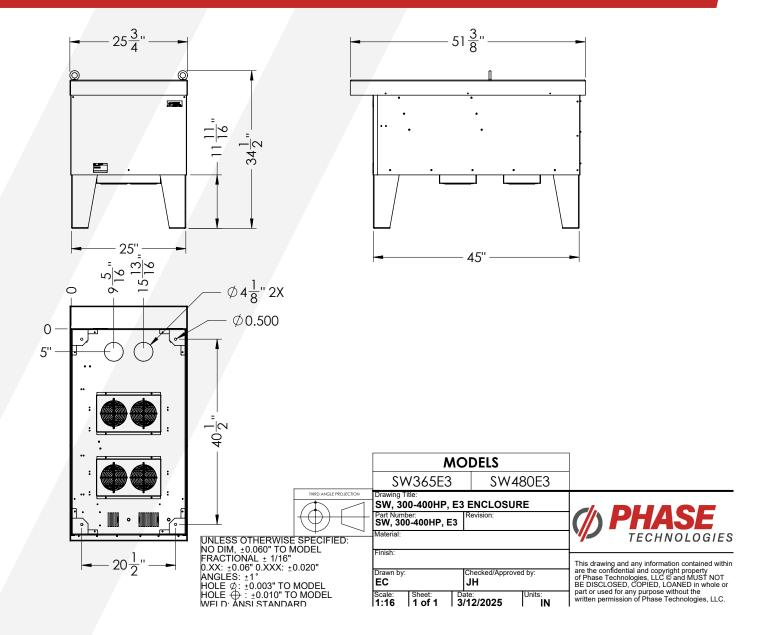
Date: 3/12/2025



This drawing and any information contained within are the confidential and copyright property of Phase Technologies, LLC @ and MUST NOT BE DISCLOSED, COPIED, LOANED in whole or part or used for any purpose without the written permission of Phase Technologies, LLC.



## EI-Core SW 300-400 HP E3







DIGITAL PHASE CONVERTERS

VARIABLE FREQUENCY DRIVES

MOTOR PROTECTION

SOFT STARTER 508A PANEL SHOP

#### **OUR MISSION**

Relentlessly seek to provide Uncommon Value, solutions, innovation, and support for the industries that we serve.





